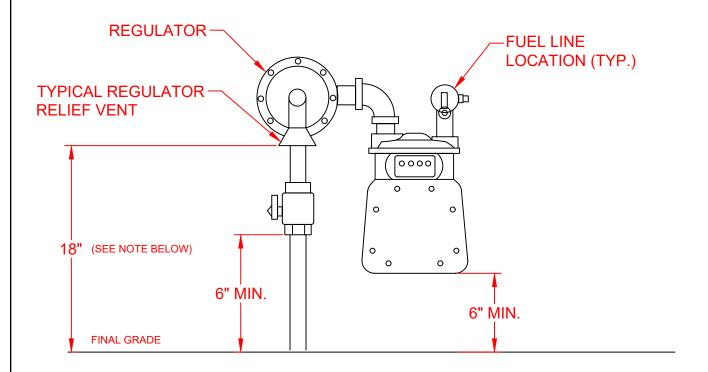
DIAGRAM A

GAS METER CLEARANCES TO FINAL GRADE (250 METER SHOWN)



NOTE:

THE STANDARD INSTALLATION HEIGHT OF THE REGULATOR VENT IS APPROXIMATELY 28" FROM FINAL GRADE. HOWEVER, IF LOCAL CONDITIONS PREVENT THE STANDARD INSTALLATION, THE HEIGHT, WITH PRIOR SUPERVISORY APROVAL, CAN BE REDUCED FOR THE INSTALLATION. UNDER NO CIRCUMSTANCES CAN THE HEIGHT BE REDUCED TO LESS THAN 18".

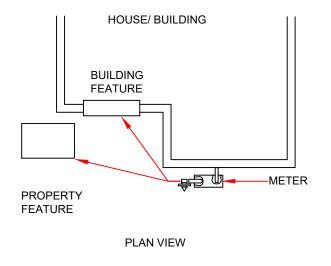
						DRAWN JNM				RDS (ME)
						CHECKED	S Unitil			SEMBLIES REMENTS
REV.	DESCRIPTION REVISIONS	BY	DATE	СНК	APR	APPROVED		scale N/A	DATE 4/3/12	DRAWING NO. UAYMX002

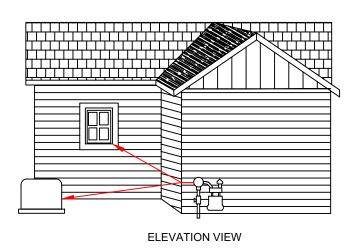
DIAGRAM B

MEASURING AROUND A BUILDING CORNER REGULATOR CLEARANCE

OUTSIDE CORNERS:

• CLEARANCE DISTANCES FROM THE REGULATOR RELIEF VENT OR METER SET ASSEMBLY TO THE FEATURE(S) MUST BE MAINTAINED IN ACCORDANCE WITH THE APPLICABLE IGNITION SOURCE/OPENING FEATURE CLEARANCE REQUIREMENT DIAGRAM. MEASURE AS IF USING A STRING.





						DRAWN		Ī
						INIM		
						OTAIM		
						CHECKED	19 Inthi	
						<u> </u>		
_			/ /				1	Н
-	REVISED NOT-TION	JEH	10/07/22			APPROVED	1	Γ
REV.	DESCRIPTION	BY	DATE	СНК	APR			

REVISIONS

UNITIL GAS STANDARDS (ME)
GAS METER SET ASSEMBLIES
INSTALLATION REQUIREMENTS

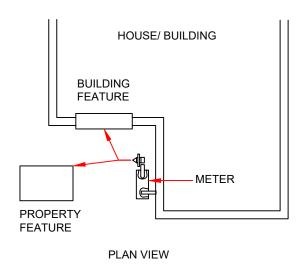
SCALE	DATE	SHEET	DRAWING NO.
N/A	4/3/12	2_or_6	UAYMX002

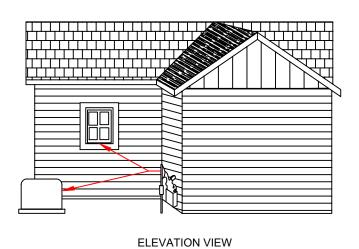
DIAGRAM C

MEASURING AROUND A BUILDING CORNER REGULATOR CLEARANCE

INSIDE CORNERS:

CLEARANCE DISTANCES FROM THE REGULATOR RELIEF VENT OR METER SET ASSEMBLY TO THE FEATURE(S)
 MUST BE MAINTAINED IN ACCORDANCE WITH THE APPLICABLE IGNITION SOURCE/OPENING FEATURE CLEARANCE
 REQUIREMENT DIAGRAM. MEASURE AS IF USING A STRING.





						DRAWN		_
								1
						18184		1
						<u> JINIVL</u>		1
								1
						CHECKED	₩ TT. 949 T	ĺ
						\sim 1		1
								1
							_	
-	REVISED NOT-TION	JEH	10/07/22			APPROVED	l .	_
REV.	DESCRIPTION	BY	DATE	CHK	APR			1
μω.		1 21	DALE	Citt	AI IV			

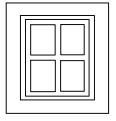
REVISIONS

UNITIL GAS STANDARDS (ME)
GAS METER SET ASSEMBLIES
INSTALLATION REQUIREMENTS

SCALE	DATE	SHEET	DRAWING NO.
N/A	4/3/12	3_or_6	UAYMX002


DIAGRAM G


REGULATOR RELIEF VENT CLEARANCES FROM FEATURES

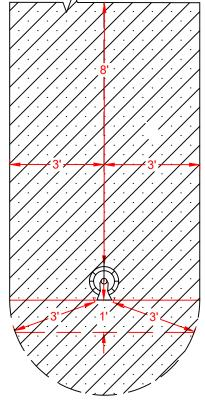


WINDOW OPENING

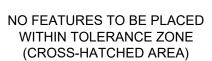


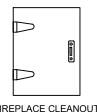






REGULATOR RELIEF VENT CLEARANCES FROM FEATURES





AIR INTAKE OPENING

FIREPLACE CLEANOUT **OPENING**



CRAWL SPACE OR GARAGE VENT OPENING

						DRAWN	
						CHECKED	1
						CL_	90
REV.	DESCRIPTION	BY	DATE	снк	APR	APPROVED	
-	REVISION:	S					

GARAGE DOORS



UNITIL GAS STANDARDS (ME) GAS METER SET ASSEMBLIES OPENING FEATURES

SCALE	DATE	SHEET	DRAWING NO.
N/A	11/03/22	4_or_6	UAYMX002

APPLIANCE COMBUSTION AIR INTAKE VENT OPENING



APPLIANCE EXHAUST VENT OPENING

DIAGRAM H


REGULATOR RELIEF VENT CLEARANCES FROM FEATURES



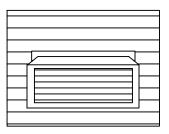
ELECTRIC METER



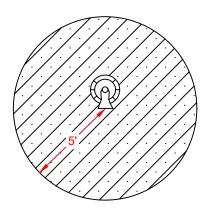
DISCONNECT




WALL SWITCH



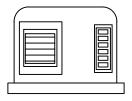
WALL MOUNTED AIR CONDITIONER



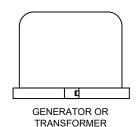
NO FEATURES TO BE PLACED WITHIN TOLERANCE ZONE (CROSS-HATCHED AREA)



ELECTRIC OUTLET



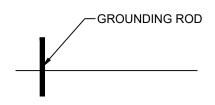
AIR CONDITIONER OR HEAT PUMP



INCINERATOR

OPEN FLAME OR

REVISIONS



						DRAWN	Г
						JNM	
						CHECKED	
						CL	
REV.	DESCRIPTION	BY	DATE	СНК	APR	APPROVED	



UNITIL GAS STANDARDS (ME)

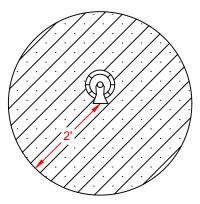
GAS METER SET ASSEMBLIES

IGNITION FEATURES

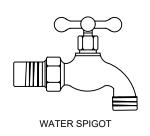
SCALE	DATE	SHEET	DRAWING NO.
N/A	11/03/22	5_or_6	UAYMX002

DIAGRAM I

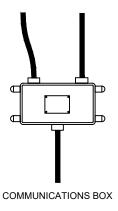
REGULATOR RELIEF VENT CLEARANCES FROM FEATURES



NO FEATURES TO BE PLACED WITHIN TOLERANCE ZONE (CROSS-HATCHED AREA)



REVISIONS



						DRAWN	
						.INM	
						CHECKED	
						CHECKED	es n
						APPROVED	
REV.	DESCRIPTION	BY	DATE	снк	APR		



UNITIL GAS STANDARDS (ME) GAS METER SET ASSEMBLIES OTHER FEATURES

SCALE	DATE	SHEET	DRAWING NO.		
N/A	11/03/22	6_or_6	UAYMX002		